

RESULTS FOR THE HALF YEAR TO 31 DECEMBER 2015

CONTINUING PROFIT GROWTH

Donald McGurk

Managing Director & CEO


Michael Barton

Chief Financial Officer

Sarah Emms

Manager, Investor Relations

15 February 2016



Important Notice and Disclaimer

Disclaimer

This presentation has been prepared by Codan Limited (ABN 77 007 590 605) (Codan). The information contained in this presentation is for information purposes only and is not investment, financial product, legal or tax advice.

This presentation contains summary information about the current activities of Codan and its subsidiaries. The information in this presentation does not purport to be complete nor does it purport to contain all the information that a prospective investor may require in evaluating a possible investment in Codan. This presentation should be read in conjunction with Codan's other periodic and continuous disclosure announcements lodged with the Australian Securities Exchange (ASX), which are available at www.asx.com.au.

Statements in this presentation are made only as of the date of this presentation unless otherwise stated and the information in this presentation remains subject to change without notice. Codan is not responsible for providing updated information to any prospective investors.

Past performance information given in this presentation is given for illustrative purposes only and should not be relied upon as (and is not) an indication of future performance. The historical information in this presentation is, or is based upon, information that has been released to the market. For further information, please see past announcements released to ASX.

This presentation may contain forward-looking statements with respect to the financial condition, results of operations, business of Codan and certain plans and objectives of the management of Codan. Actual outcomes may differ materially from forward-looking statements. Forward-looking statements, opinions and estimates provided in this presentation are likely to involve uncertainties, assumptions, contingencies and other factors. As a result, unknown risks may arise, many of which are outside the control of Codan. Forward-looking statements including projections, guidance on future earnings and estimates are provided as a general guide only and should not be relied upon as an indication or guarantee of future performance. Codan disclaims any intent or obligation to update publicly any forward-looking statements, whether as a result of new information, future events or results or otherwise.

Should you have any specific queries in respect of this disclaimer please contact Codan directly.



CODAN LIMITED: TECHNOLOGY SOLUTIONS FOR GLOBAL MARKETS

- Codan is a technology company that provides robust technology solutions to solve customers' communications, safety, security and productivity problems in some of the harshest environments around the world
- We own a portfolio of electronics products with unique and protectable IP that give us a distinct competitive advantage in our chosen markets – radio communications, metal detecting and mining technology
- We succeed by:
 - delivering superior performance in the harshest conditions
 - continuously improving our product offerings and broadening our markets
 - focusing on value creation and cost effectiveness
 - leveraging our extensive routes to market
 - > rewarding our shareholders over the long term





FY16 1H HALF YEAR PROFIT AND DIVIDEND LIFTED

Half-year results

- Net profit after tax \$6.1 million up 8% on the prior first half
- > Earnings per share of 3.4 cents
- Increased interim fully franked dividend to 2.0 cents, up 33%
- Minelab revenue increased 24% on the prior first half

Total revenue

\$65.0m

Net profit after tax

\$6.1m

Interim fully franked dividend

2.0 cps

Earnings per share

3.4 cps



STRATEGIC FRAMEWORK

FY16 - Growth initiatives by business unit

Capitalise on emerging opportunities

Expand and defend core businesses

Radio Communications

- New LMR product roadmap first releases in FY17
- LMR poised to compete in higher value projects
- Leveraging Envoy® radio IP into adjacent markets
- Developing new routes to market, alliances and partnerships

Minelab

- > Building GO-FIND® distribution in US and Europe
- Developing dual-sensor detector for government de-mining market
- > GPZ 7000® push into Africa
- Developing new routes to market, alliances and partnerships



BUSINESS UNIT UPDATE

A diversified portfolio of robust technology solutions



High Frequency (HF) and Land Mobile Radio (LMR) systems that provide reliable communications in harsh environments

FY15 Revenue

~\$65m



World's-best metal detecting technology for finding gold, treasure and land mines

~\$70m



Unique integrated technology platform for sub-metre tracking of assets to enhance mine safety and productivity

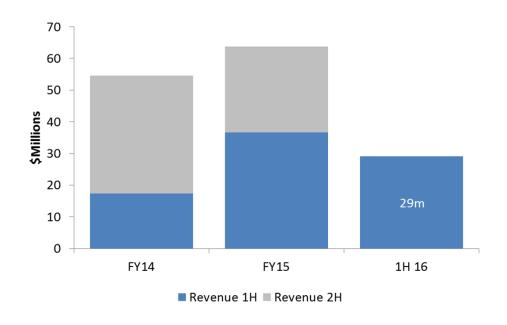
~\$5m





Growth initiatives undertaken

Radio Communications revenue

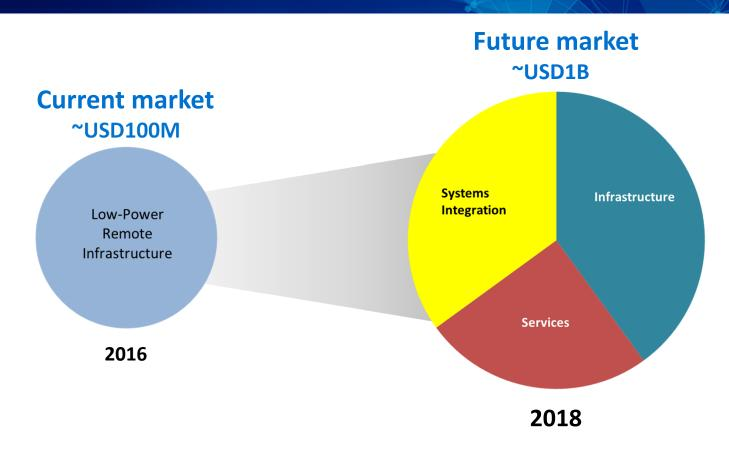


- Strong LMR sales in the half
- On track for full-year contribution similar to FY15
- LMR business gaining traction in the US
- Global instability driving demand for HF Envoy® radios
- New product offerings broadened addressable markets:
 - STRATUS™ Lite compact repeater/base station
 - STRATUS™ smartphone app direct link into STRATUS™ wide area network
 - MANPACK 2nd generation digital voice
- Strengthened sales and marketing capability:
 - Middle East/Africa sales hub moved to Dubai
 - More sales people on the ground in Africa





LMR - addressable market opportunity

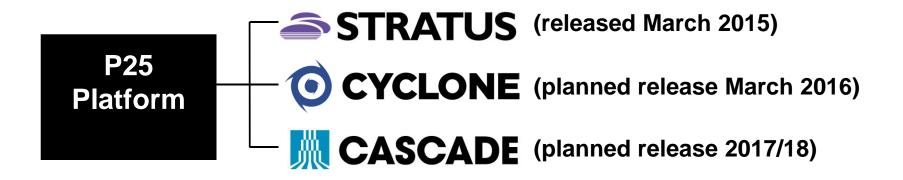


- > Target markets growing at 10% 12% CAGR
- Expanding from ~USD100M low-power, remote infrastructure market into ~USD1B systems market





LMR - expanding our addressable market



- New product releases will broaden the offering
- > Codan focuses on P25 market opportunities between \$3M-\$10M
- > Cascade, a software-defined radio, will move Codan to larger, higher value projects



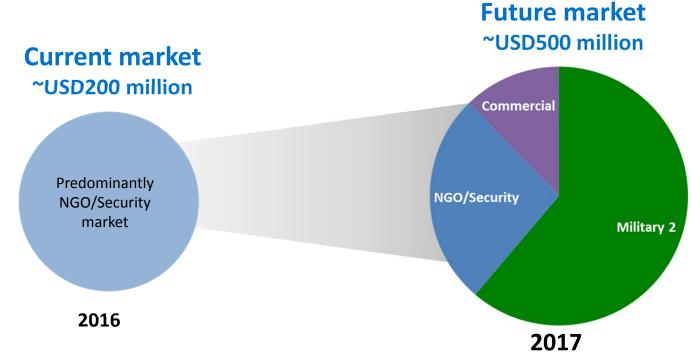
NEW LMR PRODUCT - CYCLONE LMR REPEATER

Broadening our reach into US Homeland Security, Public Service and State Departments





HF - addressable market opportunity



- HF products being ruggedised to better meet Military 2 requirements
- Expanding our addressable market within the Military 2 segment

HF Addressable market segments:

- Military 2 developing world armed forces in Latin America, MEA, Asia, Eastern Europe
- NGO/Security UN, Humanitarian, Border Guards
- Commercial Public Services & Industry





HF - expanding our addressable market




- Variants of the Envoy® and Manpack platforms will expand Codan's reach into Military 2 segment
- Transitioning from HF equipment to system solutions



NEW HF PRODUCT - MILITARY MANPACK

Broadening our reach into NGO/Security & Military 2 markets







NEW HF PRODUCT - SENTRY SOFTWARE-DEFINED RADIO

Broadens our reach into NGO/Security & Military 2 markets

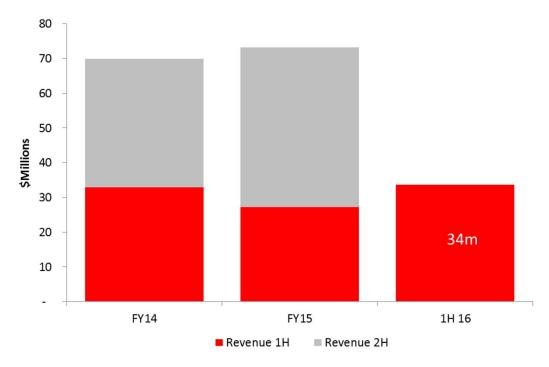


METAL DETECTION

Strong contributor to earnings



Metal Detection revenue



- Sales up 24% and segment contribution up 56% on prior first half
- Major new distributors signed for GO-FIND® in US
- Chinese distributor appointed, focusing on GPX® and GPZ® gold detectors
- Countermine division growing market share
- Dubai operation has successfully diversified the dealer network in Africa
- Well positioned to take advantage of future surges in gold detector demand



METAL DETECTION

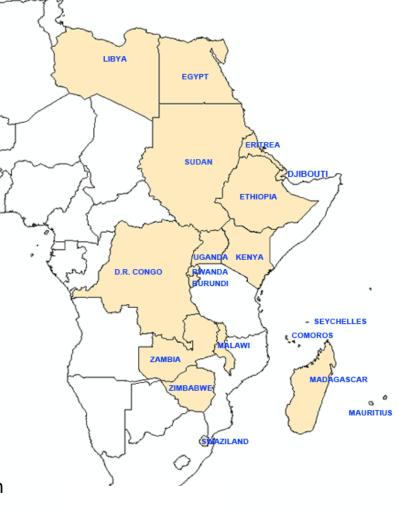


African business development initiative

COMESA Member States

- Supported in-country partner to establish manufacturing facility to produce GPX[®] Series and X-TERRA[®] gold detectors in Ethiopia
- Improved market access to a number of countries in the Common Market for Eastern and Southern Africa (COMESA)*

* COMESA is comprised of 19 member states with combined population in excess of 470 million people



MAP OF COMESA MEMBER STATES



MINING TECHNOLOGY



Technology development complete

Significant achievements in the half

- System capability proven, tested and successfully deployed in mining environments
- 5 operational pilot projects spanning safety, tracking and productivity
- > Minetec RSA providing a direct route to South African market

Market update

- Pressure on customer capex and opex budgets
- Minetec restructured in January 2016 to align costs with revenue
- Core IP and deployment capability retained

Minetec retains a unique value proposition for underground high-precision tracking which is a fundamental enabler for the transition to mechanised mining



CONTINUING PROFIT GROWTH

- Continued EBITDA growth
- > Statutory net profit after tax \$6.1 million, up 8% over same period last year
- > Interim dividend 2.0 cents record date 15 March 2016, payment date 1 April 2016



All profitability measures refer to underlying profit Revenue from discontinued operations has been excluded from FY15



UNDERLYING NPAT

Continuing to improve profit margins

Underlying NPAT \$7.0 million, up 16% over same period last year



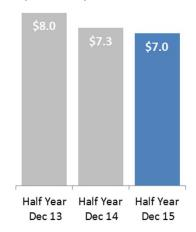


CONTINUING PROFIT GROWTH

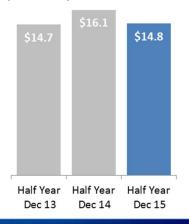
Underlying business performance	Half Year Dec 15		Half Year Dec 14	
	\$m	% to sales	\$m	% to sales
Revenue	\$65.0	100%	\$66.3*	100%
Underlying business performance				
ЕВІТОА	\$14.7	23%	\$13.7	20%
ЕВП	\$9.0	14%	\$9.2	13%
Net interest	(\$0.8)		(\$1.3)	
Net profit before tax	\$8.2	13%	\$7.9	12%
Underlying net profit after tax	\$7.0	11%	\$6.0	9%
Statutory net profit after tax	\$6.1		\$5.6	

- Profit margins continued to increase
- Continuing cost control
- Lower effective tax rate driven by R&D tax concessions
- > Reduced interest expense due to lower average net debt versus the prior first half
- > Restructuring costs of \$0.9 million incurred in the first half
- > Restructuring costs of \$1.1 million in 2H16 will further reduce the cost base

Administrative expenses (\$ millions)



Sales and marketing expenses (\$ millions)



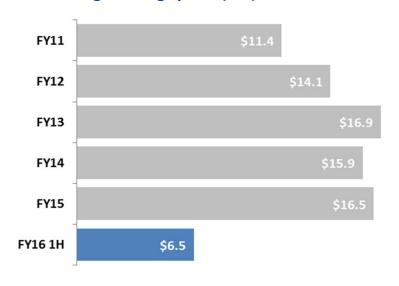


^{*} Excluding revenue from discontinued operations

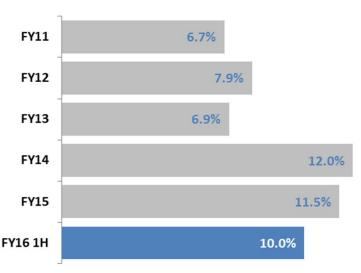
ENGINEERING INVESTMENT

Product development spend normalising

Engineering spend (\$m)



Engineering spend (% sales)



- Investment in new product development reduced after GPZ® and GO-FIND® releases
- > Expect to continue the trend toward ~8% of sales over the medium term
- Major investment in LMR product platform continues
- Agile product development undertaken in response to customer requirements



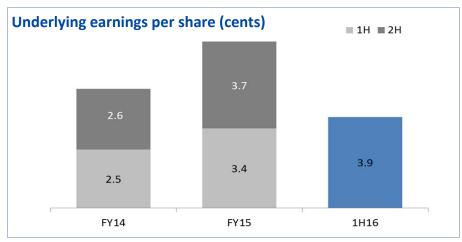
BALANCE SHEET

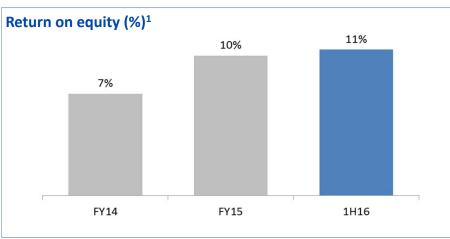
- Continuing strong balance sheet provides flexibility
 - > Inventory increase relates to GPZ® and GO-FIND® products
 - > Net debt increased \$5.4 million to \$40.8 million; well within \$85 million debt facility
 - > Stronger cash flow expected in second half
 - Gearing ratio increased marginally from 22% to 24%
 - > Debt facility renewed for a further three years

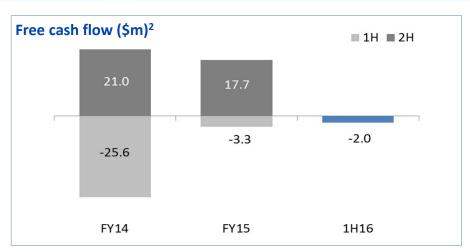
	Dec-15	Jun-15
	\$m	\$m
Receivables	\$21.4	\$20.4
Inventories	\$33.3	\$31.3
Payables	(\$20.5)	(\$25.2)
Total working capital	\$34.2	\$26.5
Property, plant & equipment	\$16.7	\$16.0
Product development	\$44.0	\$42.4
Intangible assets	\$87.5	\$89.3
Other assets	\$2.8	\$2.1
Other liabilities	(\$12.6)	(\$12.5)
Net assets before debt	\$172.6	\$163.8
Net debt	(\$40.8)	(\$35.4)
Net assets	\$131.8	\$128.4

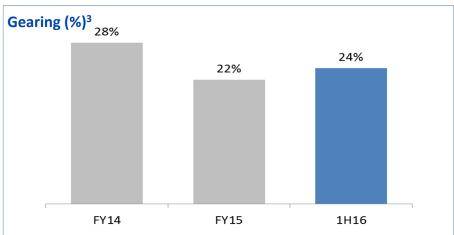


KEY RATIOS











¹Return on equity calculated as net profit after tax divided by total equity

² Free cash flow = operating cash flow + interest – cash outflow for product development, IP acquisition and capital expenditure

³Gearing = net debt / net debt plus equity

BUILDING SHAREHOLDER VALUE

Positioned for growth

- Agile engineering programmes broadening product portfolios
- > Extending reach into new market segments

Exposure to global markets

- > Extensive routes to market in ~150 countries
- > >80% of revenue earned outside Australia
- Operating globally for over 40 years

Sustainable competitive advantage

- Patented world's-best metal detection technology
- Exclusive IP partnering/licensing agreements in place for Codan Radio and Minetec
- Integrating HF and LMR technologies
- Strong brand equity in Minelab and Codan Radio



OUTLOOK

- Building sustainable growth over the long term
- Off to a strong start in January
- Radio Communications expected to deliver FY16 result in line with previous year
- Minelab expected to deliver a better result than the first half
- Improved underlying net profit expected in FY16
- Further outlook statements will be provided if and when appropriate



